

Parent Guides

Step-by-step parent guides to make getting your parents onboard easier





Access Guide

Learn how to register for School Gateway and more with our guide

X



How to register for a School Gateway account

- To register for a School Gateway account:
 - Via the app, you will need to download the School Gateway app via App Store for Apple devices and Play Store for Android devices.
 - If accessing via the web, please go to: https://login.schoolgateway.com/0/auth/login
- Go to the login screen on the app/web
- If using the web version of School Gateway, ensure the NEW USER tab is selected before inputting any details
- Enter the email address and mobile number that is registered with the school
- You will then receive a PIN on a text
- Enter the 4-digit PIN number received via text
- Once logged in the home screen will be displayed. •

If you have forgotten your PIN

 On the School Gateway login screen click on **Forgotten PIN**

- Enter the email address and mobile number that is registered with the school
- You will then receive a PIN on a text
- Enter the 4-digit PIN number received via text
- Once logged in the home screen will be displayed

My account has been locked

- If your School Gateway account has locked for an hour:
- Wait the hour, on the School Gateway login screen click on Forgotten PIN
- Enter the email and mobile that you have provided the school with, you will then receive a PIN on a text to your mobile
- Input the new PIN and email on the School Gateway login screen and this will unlock your account and enable you to access
- If your account has been locked for 24 hours, please contact your school for further assistance.

I am unable to access School Gateway 'Details don't match' error

If you have already registered

Please check with your school that they have the correct email and mobile contact details for you entered onto your child's record on the school system.

If you have not registered

Please check with your school that they have the correct email and mobile contact details for you entered onto your child's record on the school system. If using the web version of School Gateway, ensure the NEW USER tab is selected before inputting any details.

I can still see my child's old school on my School Gateway account

The previous school will be removed when the old school delete your child as a leaver from their Schoolcomms account.

Alternatively, if you have provided the new school with a different email, you can register for a new School Gateway account using this email address along with your mobile number.

This new account would be linked to the new school.

If already registered, do I need to reregister at the new school

- You do not need to re-register for School Gateway. To ensure that you can see your child's new school on your existing School Gateway account please ensure that all schools you are connected to have the same email address and mobile number
- You can check the contact details the school have for you via the About Me Icon within your School Gateway account
- Ensure that all attended schools are using School Gateway

How can I see all my children if they are at different schools?

- You will need to provide the school with the same email and mobile contact details as the other school/s that you are connected to
- All attended schools are using School Gateway

I can't see all of my children on my School Gateway account

If both or all children attend the same school

Contact your school to ensure that your current email and mobile number has been stored identically for each child in the school system.


If both or all children attend different schools

- Ensure both or all schools are using School Gateway
- If all are using School Gateway, contact your school to ensure that your current email and mobile number has been stored identically for each child in the school systems

As part of School Gateway's security process, the system automatically checks for a match between the email and mobile linked to your School Gateway account and the email and mobile information stored in the school system. If you need further assistance, please contact your child's school.

Due to Data Protection guidelines, School Gateway cannot access or view individual parent accounts and information. Your school will be able to contact School Gateway support if necessary.







Clubs Guide

Learn how to make, amend, or cancel club bookings with our guide



How to book and pay for a Club session/s

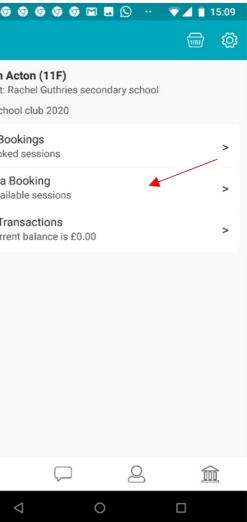
- To book a Club session you must go to the Clubs tab first and book the session before paying. Paying for a Club without selecting any sessions will not secure a booking.
- If you have payed on a Club but not booked the session please go to the Clubs tab and select the Club required and book the session using the credit you have already applied.
- Please contact the school if you are having any issues.

0 0 0 0 0 0 0 0 0 0 0 0 0 0 0 0 0 0 0	▼⊿ 🗎 15:09			M 🗖 🖸	💎 🔟 📋 15:09
hool Gateway	¢ې 📾	C	Clubs		
pport: Rachel Guthries secondary hool		J	lordan Acton (11F)		
an Acton (11F)		A	After School club 2020		£0.00 >
ments	>	В	Basketball		-£50.00 >
unch money	£0.00 >	b	book		-£62.00 >
ubs		В	Breakfast Club 2020		£0.00 >
nners	>	E	nrichment		-£10.00 >
		fo	ootball		£10.00 >
porting xplained absences achievement	>	s	chool of rock		£0.00 >
		s	wimmina enrichment		£0.00 >
	俞			2	俞
⊲ O			\bigtriangledown	0	

Click on the Clubs Tab

Select the required Club





Click on Make a booking

	💎 🔟 📋 15:09
Make a Booking	
Jordan Acton (11F) After School club 2020	
Please select the sessions you would	like to book
Booking choice: Afterschool club £2.0	
MAKE A BOOKING	
April 2020	
uesday 28 April 2020	
Vednesday 29 April 2020	
Thursday 30 April 2020	
May 2020	
Friday 01 May 2020	
Monday 04 May 2020	
	盒
⊲ O	
elect the dates requ click on Make a bo	

Cancel/amend a club booking

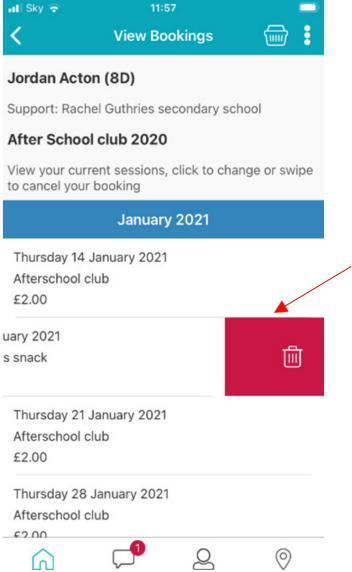
When a booking is cancelled a credit will be applied to the balance to reverse the charge that was created when the booking was made. When a booking is changed a credit will be applied to the balance to reverse the charge that was created when the booking was made, and a new charge will be applied.

To Cancel or amend a Club booking on the app

- Click on Clubs
- Click on the club you want to cancel the session on
- Click on Manage Bookings
- Find the date you want to cancel and swipe from right to left
- Click on the bin icon to delete and click on Yes to confirm

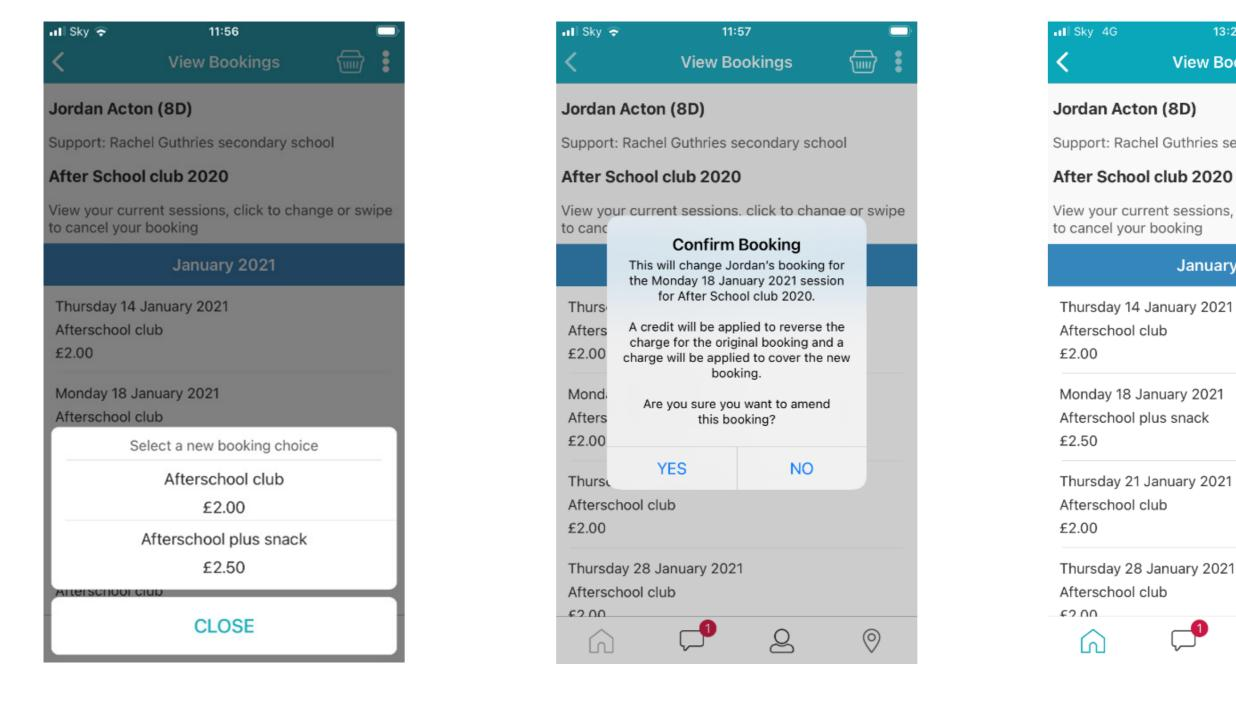
000000 000000000000000000000000000000	▼⊿ 🗎 15:09	0000000 00000000000000000000000000000	💎 🖌 📋 15:09
School Gateway		Clubs	📾 🔅
Support: Rachel Guthries secondary school		Jordan Acton (11F)	
Jordan Acton (11F)		After School club 2020	£0.00 >
↓ Payments	>	Basketball	-£50.00 >
Of Lunch money	£0.00 >	book	-£62.00 >
S Clubs	>	Breakfast Club 2020	£0.00 >
Dinners	>	Enrichment	-£10.00 >
Reporting		football	£10.00 >
 3 unexplained absences 1 new achievement 	>	school of rock	£0.00 >
	俞	swimmina enrichment	£0.00 >
			盦
		⊲ O	

Schoolgateway



Jordan Acton (8D)

- Or if you want to change the booking choice (if the club has more than one booking choice), you can click on the session and you will be given the option to select an alternative booking choice.
- Once selected click Yes to confirm the booking
- The booking choice will then update





To cancel a Club booking on the web version of School Gateway


- Click on the Club you want to cancel the session on
- Find the session on the calendar you want to cancel
- You will then see two icons on the session, a Bin and a Pencil, to cancel the session please click on the Bin icon and click yes to confirm

Schcol	gatewa	ay				cton Chanoe PIN Sion
ome > Jordan Acton ((8D) - Clubs			HOME	RAYMENT HISTORY A	BOUT ME SCHOOL DET
Jord	lan Acton (8D)		′ 🖽 🛒 🕕	🖹 101 🗢	0 🛛 💆	TUDENT DETAIL
After School The current balar						
Top up						
Jordan is cur	ordan is currently booked onto 6 future sessions. Select sessions by clicking on the days below					
SELECT ALL	UNSELECT ALL				-	ELECTED SESSIONS
Monday 11 Jan 2021	Tuesday 12 Jan 2021	Wednesday 13 Jan 2021	Thursday 14 Jan 2021	Friday 15 Jan 2021	Saturday 16 Jan 2021	Sunday 17 Jan 2021
18 Jan 2021	19 Jan 2021	20 Jan 2021	Afterschool dub £2.00	22 Jan 2021	23 Jan 2021	24 Jan 2021
Booked Afterschool plus sna £2.50	Available	Available Click to select	Booked Afterschool club £2.00			
25 Jan 2021 Available	26 Jan 2021 Available	27 Jan 2021 Available	28 Jan 2021 🖌	29 Jan 2021	30 Jan 2021	31 Jan 2021

- To change the booking choice (if the club has more than one booking choice) you can click on the Pencil and you will be given the option to select an alternative booking choice.
- Once selected, click Yes to confirm the booking.







Payments Guide

Payments simplified with our guide



How to make a payment

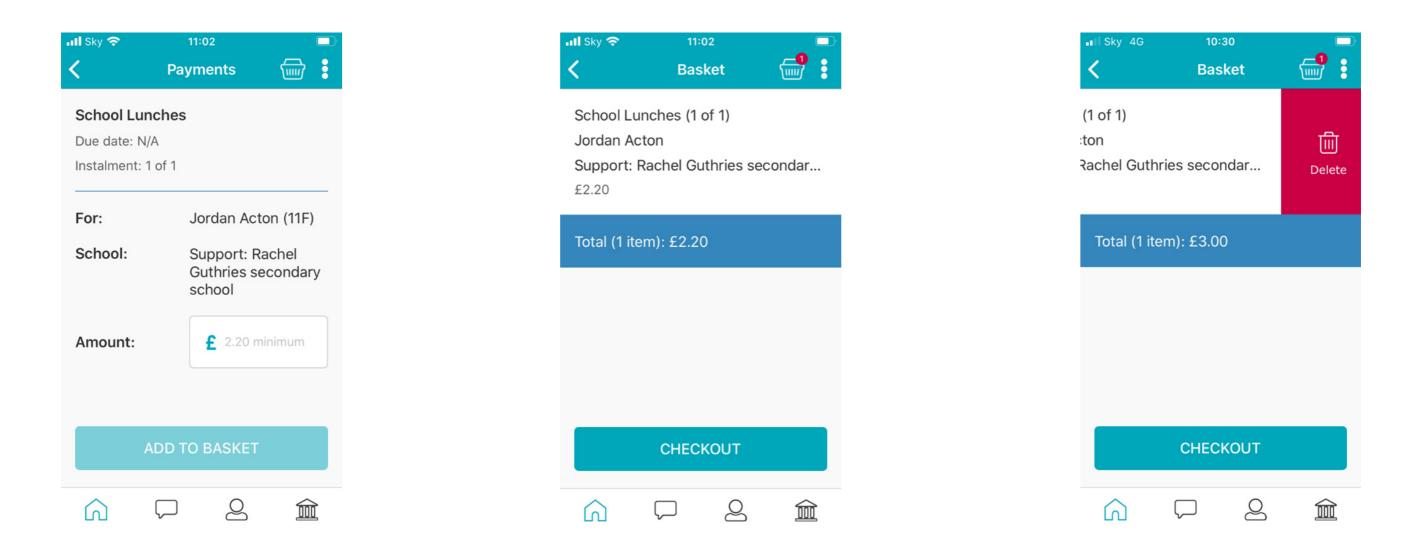
- Once logged in you will see the Home Screen
- Click on the child you would like to make the payment for
- Click on the Payments tab
- Click on the required payment request (if paying for a club you must go to the Clubs tab first and book the session/s before paying. Paying for a club will not secure a session)

utl Sky 🔶	10: School C		•
Support: secondar	Rachel Gut ry school	hries	
	Acton (11F)		
 3 unexp absence 1 power 			>
	na Acton (N		``
Samanu	Ta Actori (IN	/A)	>
Pupil pre	emium		>
10		a new way to	
DEER TTCC CODE C	your chi	dren pocket r	noney!
\bigcirc	\square	2	宜

- Input the amount and click Add To Basket
- Check the amount is correct

ıll Sky 奈 く	11: Payn	o2 nents	W	
	Acton (11F Rachel Guth y school			
School L	unches		£ (1/1)	>
Breakfas Due: 9 Ja	t nuary 2019		£ (1/1)	>
	n ool club 2 gust 2019	2020	£ (1/1)	>
	PAYMENT	HISTORY	/	
G	\square	2	Î	

- If the amount is incorrect, swipe from right to left on the payment added to the basket and delete.
- You can then re-add to the basket following the previous instructions
- If the amount is correct click on Check Out



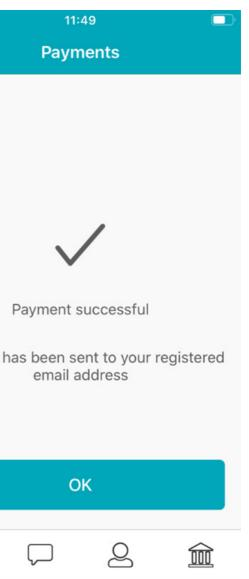
- You may then see two different payment options: Pay By Card and Pay By Bank Transfer (If your school isn't using Bank Transfer you will only see Pay By Card)
- To Pay By Card, Click on Pay By Card and input your card details
- Click on Make Payment
- Payment will show as successful

11:02 🗔	►	ull Sky ᅙ	11:44	4	
Payments 🚦		Cancel	Payme	ents	
RCLAYS BANK PLC x-11 🖉 CHANGE		stateme	nsaction will appe ent as 'schoolgate :: £2.20 GBP		
a confirm the transfer your ol will be told about your nent and will treat it as received ntly. The payment will come out ur account on or shortly after sday 30 April 2020.		Expiry MM/Y Security	Number Y		
e make sure you have funds ble in your account: BARCLAYS		Cardho	lder Name nolder Name	U	
BY BANK TRANSFER			🖲 Make Pa	yment	
PAY BY CARD		(a) 280	ka titu. Xphad	Securely processed by Codal Payments	
		ഹ	\square	2	俞

Why choose to pay using bank transfer

- Bank transfer is the easiest and most secure way to pay using School Gateway.
- The bank transfer set up can either be completed via the School Gateway app or website.
- Once the initial set up has been completed, there is no requirement to re-enter bank details each time a payment is processed via School Gateway.

Schcolgateway



website. ank details each time a

A bank transfer payment is not a direct debit

When a payment is made by bank transfer on School Gateway, the payment will show in Schoolcomms straight away, however the payment is not debited from the payers account for 3 to 5 working days after the transaction was made.

Initial payments can sometimes take up to 10 working days to clear. Payments will never be debited from the payer's account without the payer authorising every individual transaction via their School Gateway account. The bank transfer payment facility is backed by the Direct Debit Guarantee.

Can bank transfer payments fail?

The most common reason for a payment to fail is if the payer has insufficient funds in their account at the time the monies are debited from their chosen account (3 to 5 working days after the payment is completed in School Gateway).

With a bank transfer payment, the money isn't held as it is with a debit card payment, this means the funds will still be available to spend up until the time we try and take the payment usually 3-5 working days later.

How do you know if a payment has failed?

- If a payment does 'fail' you will be notified via email from the School Gateway team.
- The payer will receive an email asking them to make the payment again.
- No monies will be debited from the payer's account

To change bank details on School Gateway for Bank Transfer

- Once you have logged in to School Gateway, open the payments tab.
- Select the items that you wish to pay for and add them to your basket.
- Once you have selected the required payments and added it to your basket, click Checkout.
- To edit your bank details, click on the Change option and this will allow you to change your Bank Details.
- Input the new account details, click Next, check your new account details and Confirm
- If you wish to continue with the payment, click on Pay by Bank Transfer or click on the Home Icon to take you off the payment.
- Please click here to access a short video to guide you through removing the payment from the basket

Please note: When you make your first payment using instant bank transfer it can take up to 10 working days for the funds to leave your account, any additional payments will then take 3–5 days, however from the school's point of view money is credited instantly.

